

Member Engagement & Life Cycle

June 8, 2015 Committee Report to the Region 3 ExCom



Member Engagement and Life Cycle

Objective

Promote the growth of both professional and student members in Region 3 and the Institute as a whole. Encourage the professional, technical and personal growth of all members within the Region though IEEE programs that facilitate the engagement of members.

Committee Chair: Mark Torres

- Young Professional Representative -- Laura Camburn
- Industrial Relations -- Bill Williams
- Life Member Coordinator -- Charles Husbands
- Membership Recruiting and Recovery -- Lee Stogner
- 1st Year Member Experience Project -- Lee Stogner
- Women in Engineering Liaison -- Cathy Freeman



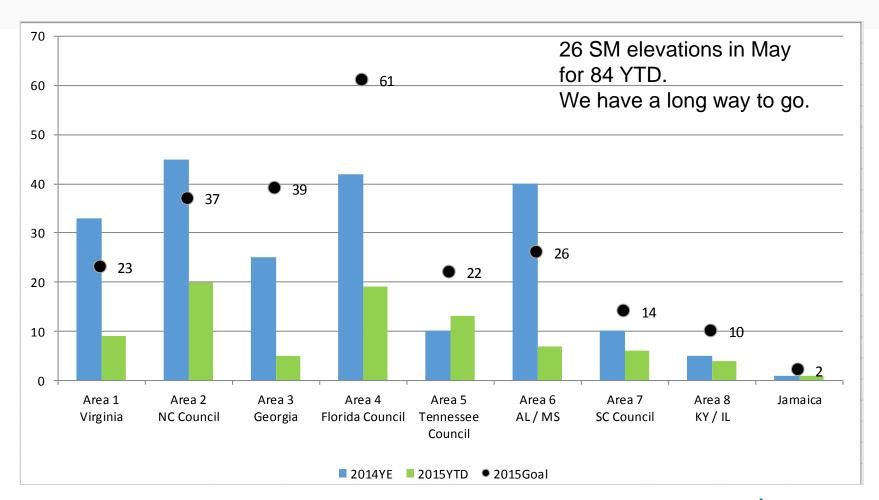
2015 MELC Committee Goals

- Elevation of 215 Members to Senior Member grade
- 100% Senior Member Grade for Section leadership
- Sections should hold at least one Senior Member Roundup in 2015
- Area and Section Chairs will identify each month members who need additional references to complete their Senior Member application.
- Senior Member Elevation Goals have been established at the Region level. Progress will be reviewed at the Region 3 ExCom meeting.



Senior Member Elevations May 2015 YTD

2015 Goal: Our Region goal is 215 Senior Member elevations.

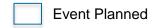




Senior Member Elevations May 2015 YTD

	2014YE	2015YTD	2015 Goal			2014YE	2015YTD	2015 Goal
Area 1	33	9	23	Area 2 / NC Council		45	20	37
CENTRAL VIRGINIA	5	1	5		CENTRAL NORTH CAROLINA	7	1	3
HAMPTON ROADS	17	1	6		CHARLOTTE	14	3	6
RICHMOND	10	4			EASTERN NORTH CAROLINA	22	14	
VIRGINIA MOUNTAIN	1	3			WESTERN NORTH CAROLINA	2	1	
					WINSTON-SALEM		1	
Area 3	25	5	39					
ATLANTA	24	5			Area 4/Florida Council	42	19	61
CENTRAL GEORGIA					BROWARD	12	1	
SAVANNAH	1				CANAVERAL	1		
					DAYTONA	3	1	
Area 5/Tennessee Council	10	13	22		FLORIDA WEST COAST	4	4	
CENTRAL TENNESSEE	2	2			GAINESVILLE	4	4	
CHATTANOOGA	2	2			JACKSONVILLE	2	1	
EAST TENNESSEE	6	9			MELBOURNE			
MEMPHIS					MIAMI	5	2	
TRI CITIES					NORTHWEST FLORIDA			
					ORLANDO	7	3	
Area 6	40	7	26		PALM BEACH	1	2	
ALABAMA	8	2			TALLAHASSEE AREA	3	1	
HUNTSVILLE	24	2						
MISSISSIPPI	4	3			Area 8	5	4	10
MOBILE	4				EVANSVILLE-OWENSBORO	1		
					LEXINGTON	2	2	
Area 7/SC Council	10	6	14		LOUISVILLE	2	2	
CENTRAL SAVANNAH RIVER	1							
COASTAL SOUTH CAROLINA	3	2			JAMAICA	1	1	2
COLUMBIA	3	1						
PIEDMONT	3	3	·					









Where do we stand today?

- We did not achieve our April & May targets. As of the May panel we have 84 Senior Member elevations and need 131 more to meet our 2015 Region goal of 215.
- Most Sections have their Roundup events scheduled in Aug, Sep or Oct. Begin planning now to have a successful event.
- The <u>2015 Winter Region 3</u> newsletter provided two excellent articles to support Senior Member elevation. See the following link for the <u>IEEE Senior Membership</u> <u>Nomination Event Guide</u>
- The revised Panel targets: Jun 20, Jul 15, Aug 15 & Sep 30, Oct 40 & Nov 11.



2015 Panel Schedule

2015 Submission		
Deadline Dates	2015 Panel Dates	Location
28 January	7 February	New Orleans, LA, USA (R5)
25 February	7 March	Charleston, SC, USA (R3)
13 April	25 April	Taipei, Taiwan (R10)
11 May	23 May	Northern Virginia, USA (R2)
15 June	27 June	London, England (R8)
6 July	18 July	Indianapolis, IN, USA (R4)
3 August	15 August	Guadalajara, Mexico (R9)
7 September	19 September	Montreal, Canada (R7)
12 October	24 October	Portland, OR, USA (R6)
9 November	21 November	New Brunswick, NJ, USA (R1)

November is the last 2015 panel meeting.



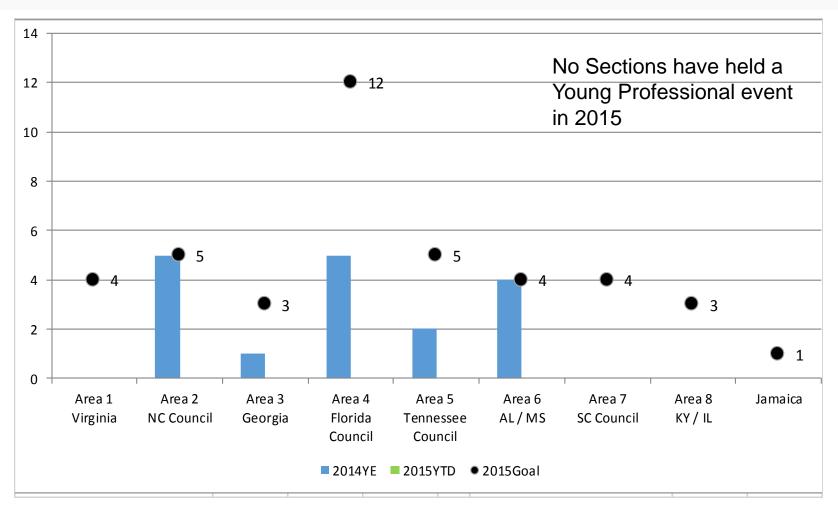
2015 MELC Sub-Committee Goals

- The Young Professional Sub-Committee will Package 1 Program for use by Sections
- Women in Engineering Sub-Committee will hold a WIE event at SoutheastCon
- Each Section will hold at least 1 Young Professional event in 2015
- Each Sub-Committee Chair will contact their local Section counterparts. This will be completed on or before May 25th. The goal of the contact is to find out if they have all the resources they need, and obstacles they are having in fulfilling their roles.
- Women in Engineering and Young Professional Affinity groups will be using social media to communicate activities and ideas within the Region.



Young Professional Events May 2015 YTD

2015 Goal: Hold at least 1 Young Professional event in each section





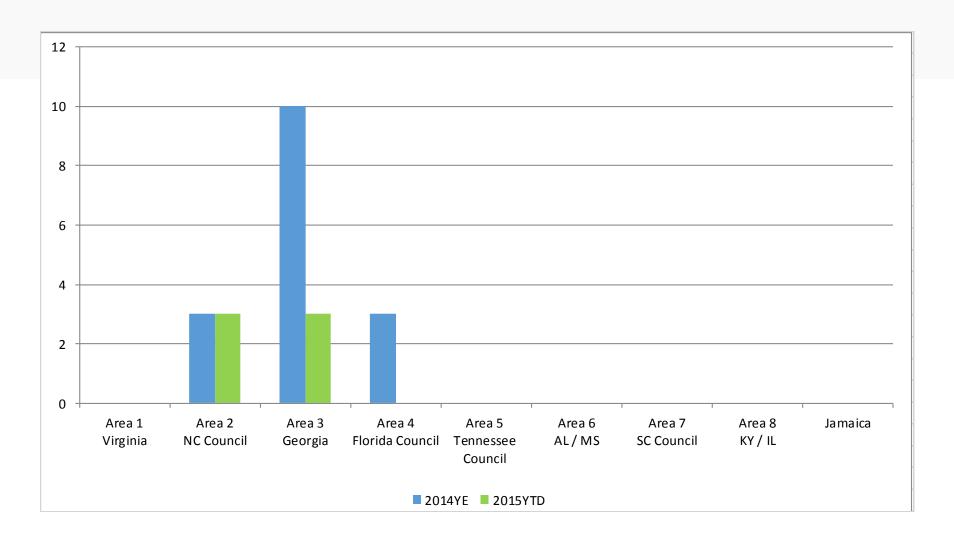
Young Professional Events May 2015 YTD

2015 Goal: Hold at least 1 Young Professional event in each section

	2014YE	2015YTD	2015Goal		2014YE	2015YTD	2015Goal
Area 1	0	0	4	Area 2 / NC Council	5	0	5
CENTRAL VIRGINIA			1	CENTRAL NORTH CAROLINA			1
HAMPTON ROADS			1	CHARLOTTE			1
RICHMOND			1	EASTERN NORTH CAROLINA	5		1
VIRGINIA MOUNTAIN			1	WESTERN NORTH CAROLINA			1
				WINSTON-SALEM			1
Area 3	1	0	3				
ATLANTA	1		1	Area 4/Florida Council	5	0	12
CENTRAL GEORGIA			1	BROWARD			1
SAVANNAH			1	CANAVERAL			1
				DAYTONA			1
Area 5/Tennessee Council	2	0	5	FLORIDA WEST COAST	2		1
CENTRAL TENNESSEE			1	GAINESVILLE			1
CHATTANOOGA			1	JACKSONVILLE			1
EAST TENNESSEE			1	MELBOURNE	3		1
MEMPHIS	2		1	MIAMI			1
TRI CITIES			1	NORTHWEST FLORIDA			1
				ORLANDO			1
Area 6	4	0	4	PALM BEACH			1
ALABAMA			1	TALLAHASSEE AREA			1
HUNTSVILLE	4		1				
MISSISSIPPI			1	Area 8	0	0	3
MOBILE			1	EVANSVILLE-OWENSBORO			1
				LEXINGTON			1
Area 7/SC Council	0	0	4	LOUISVILLE			1
CENTRAL SAVANNAH RIVER			1				
COASTAL SOUTH CAROLINA			1	JAMAICA	0	0	1
COLUMBIA		_	1				
PIEDMONT			1				



Women in Engineering EventsMay 2015 YTD



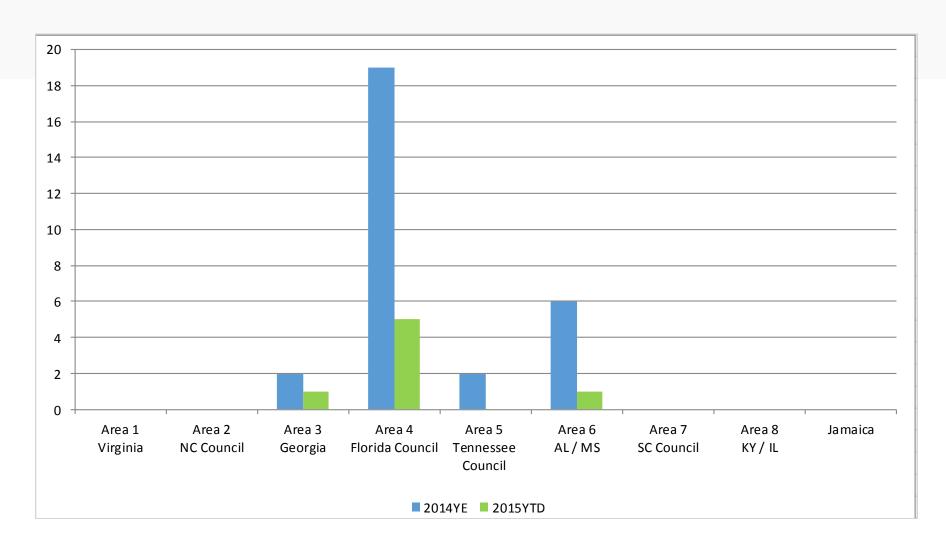


Women in Engineering Events May 2015 YTD

	2014YE	2015YTD	2015 Goal		2014YE	2015YTD	2015 Goal
Area 1	0	0	0	Area 2 / NC Council	3	3	0
CENTRAL VIRGINIA				CENTRAL NORTH CAROLINA			
HAMPTON ROADS				CHARLOTTE		1	
RICHMOND				EASTERN NORTH CAROLINA	3	2	
VIRGINIA MOUNTAIN				WESTERN NORTH CAROLINA			
				WINSTON-SALEM			
Area 3	10	3	0				
ATLANTA	10	3		Area 4/Florida Council	3	0	0
CENTRAL GEORGIA				BROWARD			
SAVANNAH				CANAVERAL			
				DAYTONA			
Area 5/Tennessee Council	0	0	0	FLORIDA WEST COAST	1		
CENTRAL TENNESSEE				GAINESVILLE			
CHATTANOOGA				JACKSONVILLE			
EAST TENNESSEE				MELBOURNE			
MEMPHIS				MIAMI			
TRI CITIES				NORTHWEST FLORIDA			
				ORLANDO	2		
Area 6	0	0	0	PALM BEACH			
ALABAMA				TALLAHASSEE AREA			
HUNTSVILLE							
MISSISSIPPI				Area 8	0	0	0
MOBILE				EVANSVILLE-OWENSBORO			
				LEXINGTON			
Area 7/SC Council	0	0	0	LOUISVILLE			
CENTRAL SAVANNAH RIVER							
COASTAL SOUTH CAROLINA				JAMAICA	0	0	1
COLUMBIA							
PIEDMONT							



Life Member Events May 2015 YTD





Life Member Events May 2015 YTD

	2014YE	2015YTD	2015 Goal		2014YE	2015YTD	2015 Goal
Area 1	0	0	0	Area 2 / NC Council	0	0	0
CENTRAL VIRGINIA				CENTRAL NORTH CAROLINA			
HAMPTON ROADS				CHARLOTTE			
RICHMOND				EASTERN NORTH CAROLINA			
VIRGINIA MOUNTAIN				WESTERN NORTH CAROLINA			
				WINSTON-SALEM			
Area 3	2	1	0				
ATLANTA	2	1		Area 4/Florida Council	17	6	0
CENTRAL GEORGIA				BROWARD			
SAVANNAH				CANAVERAL			
				DAYTONA	2	2	
Area 5/Tennessee Council	2	0	0	FLORIDA WEST COAST	3		
CENTRAL TENNESSEE				GAINESVILLE			
CHATTANOOGA				JACKSONVILLE			
EAST TENNESSEE	2			MELBOURNE	2		
MEMPHIS				MIAMI			
TRI CITIES				NORTHWEST FLORIDA	10	4	
				ORLANDO			
Area 6	6	1	0	PALM BEACH			
ALABAMA	6	1		TALLAHASSEE AREA			
HUNTSVILLE							
MISSISSIPPI				Area 8	0	0	0
MOBILE				EVANSVILLE-OWENSBORO			
				LEXINGTON			
Area 7/SC Council	0	0	0	LOUISVILLE			
CENTRAL SAVANNAH RIVER							
COASTAL SOUTH CAROLINA				JAMAICA	0	0	1
COLUMBIA							
PIEDMONT							





Membership Development Report – April 2015 Southeast United States (Region 3) Page 2



This membership development report is issued on behalf of your IEEE Region, and the IEEE Member & Geographic Activities Board.

<u>Total Membership: 2015 Membership Year – Results through April 2015</u>

Total Active Members by Region: April 2015										
	I		DE MEMBERS			MEMBERS	T	OTAL MI	EMBERS	
REGION 3	2015	2014	% Change	2015	2014	% Change	2015	2014	% Change	
Columbia Section	326	310	5.2%	149	83	79.5%	475	393	20.9%	
Jamaica Section	126	110	14.5%	50	40	25.0%	176	150	17.3%	
Central Savannah River Section	154	150	2.7%	24	15	60.0%	178	165	7.9%	
Evansville-Owensboro Section	148	152	-2.6%	42	29	44.8%	190	181	5.0%	
Broward Section	383	381	0.5%	107	88	21.6%	490	469	4.5%	
Mani Section	404	413	-2.2%	226	193	17.1%	630	606	4.0%	
Savannah Section	163	164	-0.6%	49	40	22.5%	212	204	3.9%	
Central Virginia Section	490	474	3.4%	78	81	-3.7%	568	555	2.3%	
Gainesville Section	297	279	6.5%	111	122	-9.0%	408	401	1.7%	
Palm Beach Section	587	591	-0.7%	73	60	21.7%	660	651	1.4%	
Northwest Florida Section	250	254	-1.6%	45	37	21.6%	295	291	1.4%	
Charlotte Section	546	546	0.0%	170	165	3.0%	716	711	0.7%	
Canaveral Section	151	153	-1.3%	14	11	27.3%	165	164	0.6%	
Daytona Section	151	152	-0.7%	59	57	3.5%	210	209	0.5%	
Orlando Section	917	887	3.4%	252	281	-10.3%	1169	1,168	0.1%	
Winston-Salem Section	118	112	5.4%	26	32	-18.8%	144	144	0.0%	
Alabama Section	664	692	-4.0%	252	228	10.5%	916	920	-0.4%	
Eastern North Carolina Section	2244	2262	-0.8%	413	407	1.5%	2657	2,669	-0.4%	
Piedmont Section	420	428	-1.9%	143	139	2.9%	563	567	-0.7%	
Jacksonville Section	305	298	2.3%	64	76	-15.8%	369	374	-1.3%	
Huntsville Section	901	938	-3.9%	133	111	19.8%	1034	1,049	-1.4%	





Membership Development Report – April 2015 Southeast United States (Region 3) Page 3



This membership development report is issued on behalf of your IEEE Region, and the IEEE Member & Geographic Activities Board.

Total Membership: 2015 Membership Year – Results through April 2015 (continued)

Total Active Members by Region: April 2015										
	I	IIGHER GRAD	DE MEMBERS		STUDENT	MEMBERS	TOTAL MEMBERS			
REGION 3	2015	2014	% Change	2015	2014	% Change	2015	2014	% Change	
Western North Carolina Section	254	261	-2.7%	88	86	2.3%	342	347	-1.4%	
Central Tennessee Section	560	540	3.7%	164	198	-17.2%	724	738	-1.9%	
East Tennessee Section	718	722	-0.6%	145	159	-8.8%	863	881	-2.0%	
Coastal South Carolina Section	334	334	0.0%	77	87	-11.5%	411	421	-2.4%	
Florida West Coast Section	1513	1521	-0.5%	193	230	-16.1%	1706	1,751	-2.6%	
Richmond Section	622	627	-0.8%	81	98	-17.3%	703	725	-3.0%	
Central North Carolina Section	241	238	1.3%	40	52	-23.1%	281	290	-3.1%	
Melbourne Section	510	532	-4.1%	75	72	4.2%	585	604	-3.1%	
Louisville Section	276	275	0.4%	81	97	-16.5%	357	372	-4.0%	
Hampton Roads Section	541	558	-3.0%	118	132	-10.6%	659	690	-4.5%	
Memphis Section	326	337	-3.3%	153	165	-7.3%	479	502	-4.6%	
Atlanta Section	2963	3034	-2.3%	711	817	-13.0%	3674	3,851	-4.6%	
Lexington Section	273	298	-8.4%	98	94	4.3%	371	392	-5.4%	
Central Georgia Section	202	216	-6.5%	42	46	-8.7%	244	262	-6.9%	
Tallahassee Area Section	212	206	2.9%	89	120	-25.8%	301	326	-7.7%	
Tri Cities Section	86	96	-10.4%	9	7	28.6%	95	103	-7.8%	
Mobile Section	127	132	-3.8%	63	76	-17.1%	190	208	-8.7%	
Chattanooga Section	274	284	-3.5%	39	60	-35.0%	313	344	-9.0%	
Virginia Mountain Section	360	358	0.6%	189	251	-24.7%	549	609	-9.9%	
Mississippi Section	319	323	-1.2%	127	391	-67.5%	446	714	-37.5%	
Grand Total	20,456	20,638	-0.9%	5,062	5,533	-8.5%	25518	26,171	-2.5%	



Glossary

- Arrears members who have not paid the current year dues, services will end
- Inactive members who have not paid dues from the past year and receive no services
- Deactivation All IEEE members who have not paid dues for the current membership year by the deactivation service date (23 February in 2013) have their member status changed to Arrears
- MD Membership Development
- MGA Member & Geographic Activities
- TA Technical Activities
- MRRC Membership Recruitment & Recovery Committee
- MGM Member-Get-A-Member program
- A&A Admission & Advancement program
- SM Senior Member grade
- Young Professionals (YP) used to be IEEE GOLD
- ▶ HG Higher-grade member (Member, Senior Member, Fellow. Life Member)
- RSR Region Student Representative
- RSAC Region Student Activities Chair
- SAMIEEE Section/Society Access to Membership Information



Glossary (Cont'd.)

- (GEO) Geographic Predefined Queries Folder, (MD) Membership Development Predefined Queries Folder, (SOC) – Society Predefined Queries Folder
- OU Organization Unit within IEEE (region, section, affinity group, student branch, etc.)
- OBIEE Oracle Business Intelligence Enterprise Edition
- SCOOP Newsletter from MGA
- MMD Member Market Development
- ACK Pac- Acknowledgement Package sent to new members
- ExCom IEEE unit's Executive Committee composed of officers
- YOY Year over Year usually for comparing yearly statistics
- YOS Years of Service for number of membership years
- MLP Member Loyalty Program

